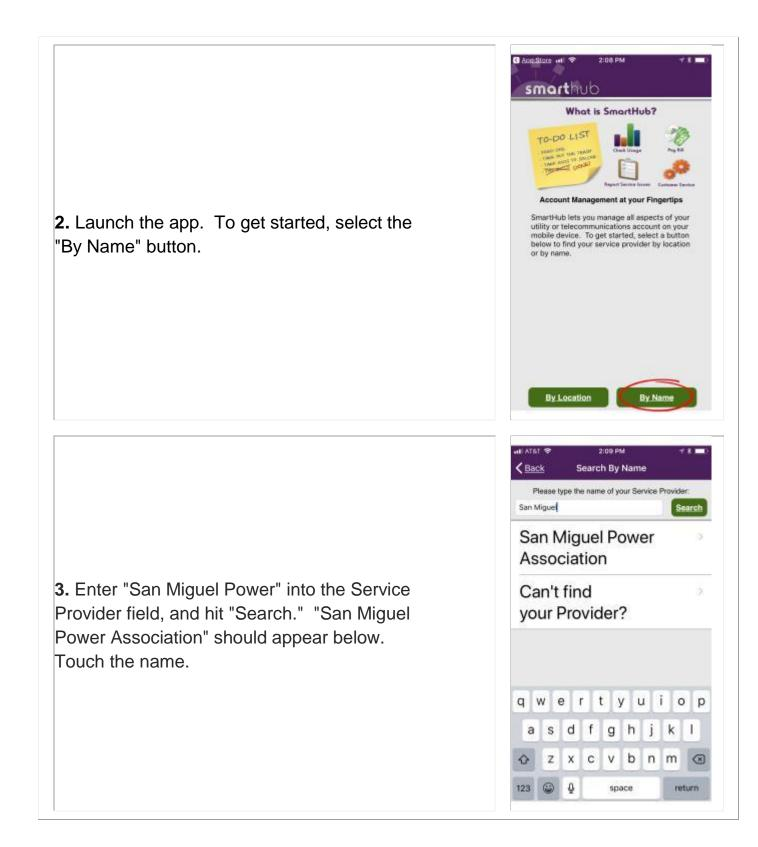
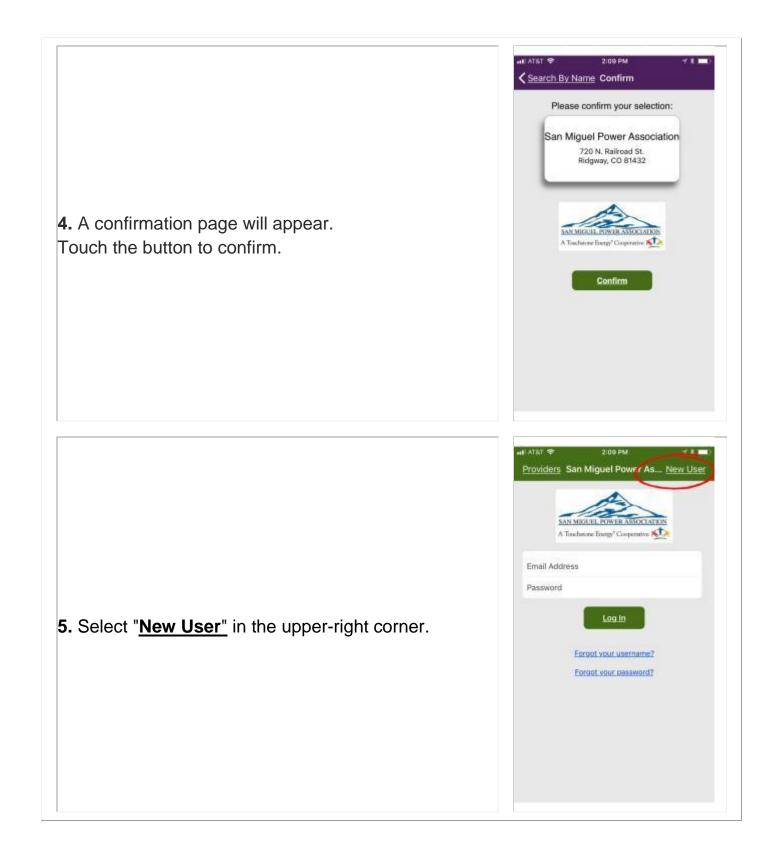
SMARTHUB IOS INSTRUCTIONS

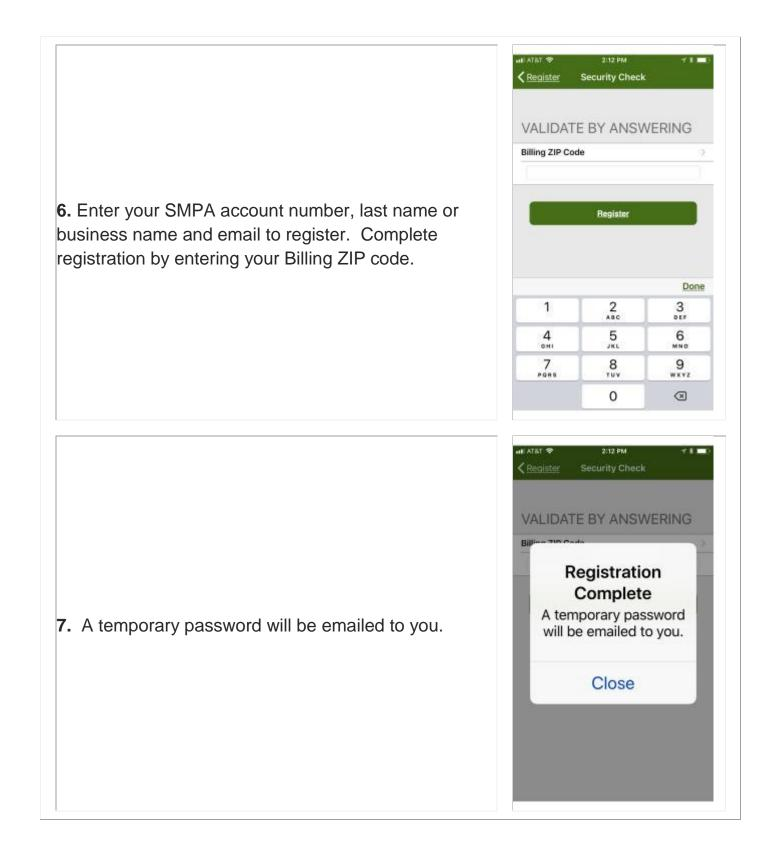


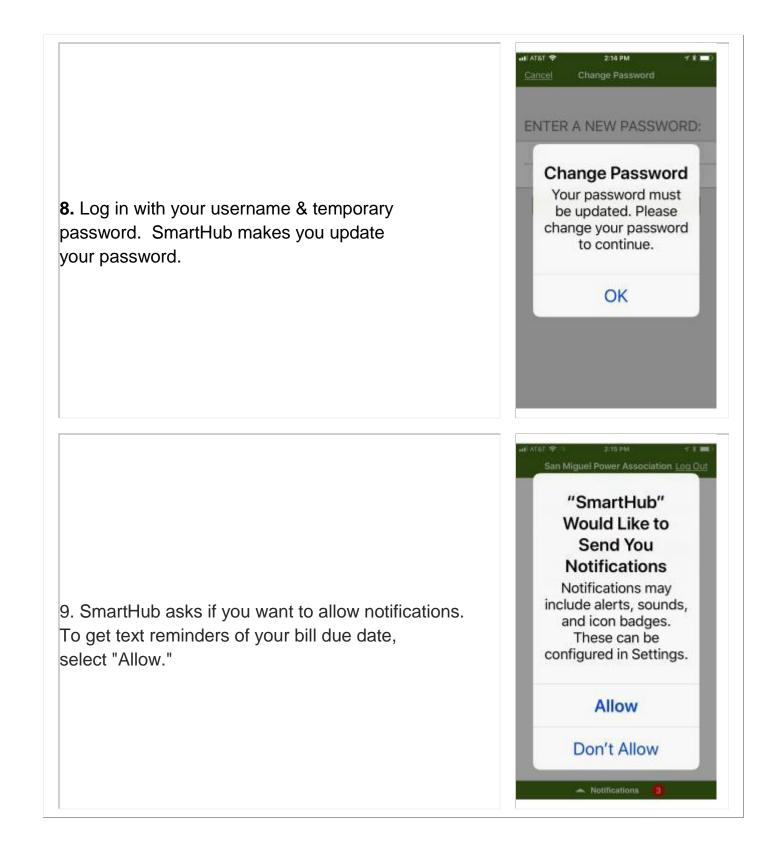


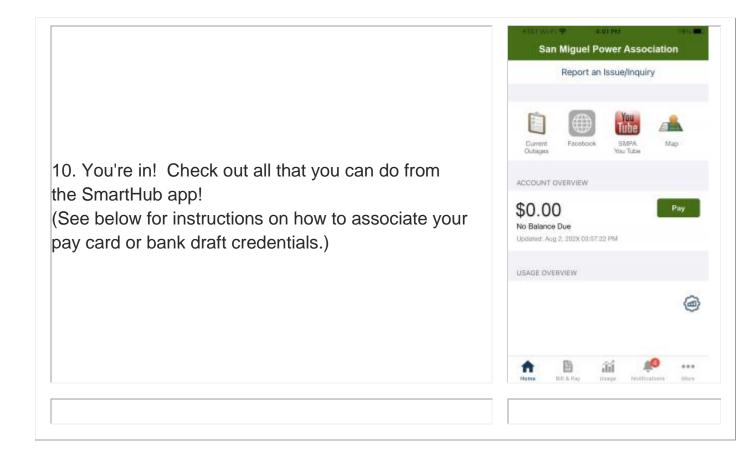




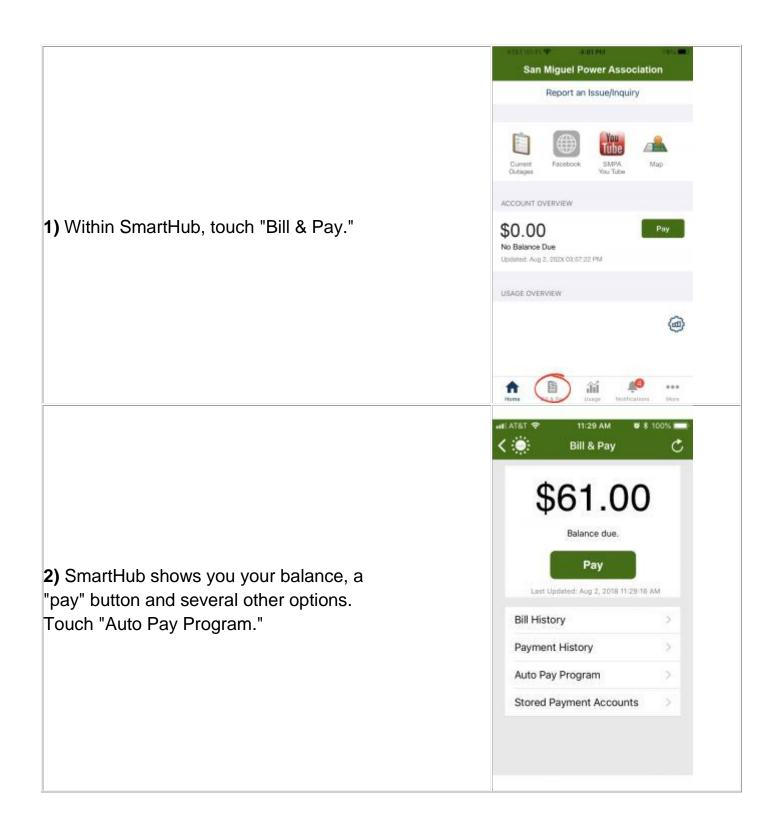




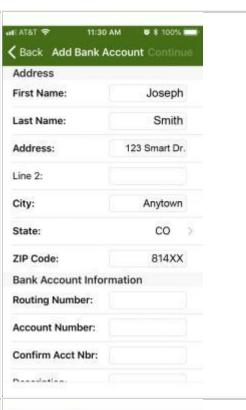


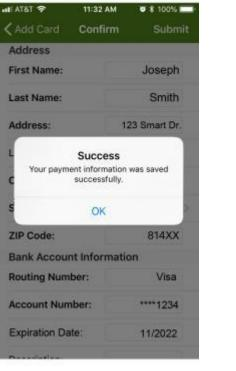


To Associate your Credit/Debit Card or Checking Account:



3) Touch "Add a Payment Method."	It at at a transmission of the second sec
4) Select the type of pay method you will use.	Item tem tem tem tem tem tem tem tem tem





6) SmartHub has confidentially recorded your pay information. As long as this info. is valid, you can pay with one touch of the green "Pay" button. EASY!

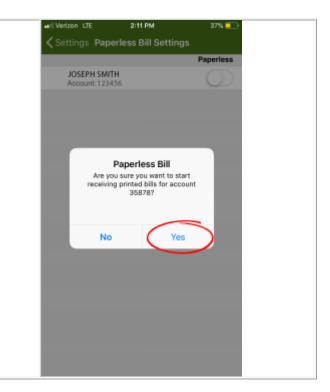
5) Enter your payment credentials; then

touch "Continue."

To Turn Off Your Paper Bill (Go Paperless):

	- 4361W510 PP 4-01PM THE
	San Miguel Power Association
	Report an Issue/Inquiry
	🗎 🌐 🚻 🔺
	Current Facebook SMPA. Map Outages You Tube
	ACCOUNT OVERVIEW
1) Within SmartHub, touch "More."	\$0.00 Pay
	No Balance Due
	Updated: Aug 2, 202X 03:57:22 PM
	USAGE OVERVIEW
	â
	0
	↑ B # #
	Hatte III A Pay III age HotHizatians
	More Edit
	🖾 Contact Us >
	Settings
2) Touch "Settings."	
	↑
	Home BE& Pay Usage Notifications More

	vil Verizon LTE 2:11 PM 37% ■> Settings
2) Within Settings, touch "Paperless bill Settings."	ACCOUNT INFORMATION
	Current Service Provider San Miguel Power Association
	Email:
	Manage Registered Accounts >
	NOTIFICATIONS
	Manage Contact Information >
	OTHER
	Change my password >
	Paperless Bill Settings
	About NISC >
	Clear Cache >
	SERVICE PROVIDERS
	Add New Provider >
	aill Verizon LTE 2:11 PM 37% Settings Paperless Bill Settings
	JOSEPH SMITH
	Account: 123456
3) Toggle the "Paperless" option to the	
3) Toggle the "Paperless" option to the "OFF" position.	
3) Toggle the "Paperless" option to the "OFF" position.	



4) No more paper bills will be sent to your address. You may check your account status and pay your bill directly from SmartHub.